# Weekly Market Summary

Published by: Missouri Department of Agriculture Ag Business Development Division Market News Program



Chris Chinn, Director Jill Wood, Division Director Tony Hancock, Editor <u>agmarketnews.mo.gov</u> http://www.ams.usda.gov/marketnews.htm

Michael L. Parson, Governor

Volume XLIII, Number 21 + P.O. Box 630, Jefferson City, MO 65102 + (573) 751-4211 + Monday, May 29, 2023

#### **MISSOURI WEEKLY FEEDER CATTLE WEIGHTEDAVERAGE REPORT**

Receipts: 34,568 Week ago: 35,266 Year ago: 33,946 Steers and Heifers Medium and Large 1—Weighted average weights and prices

STEERS: Medium and Large 1

HEIFERS: Medium and Large 1

291 lbs. 276.15 476 lbs. 277.11 331 lbs. 287.17 526 lbs. 266.70		7 lbs. 202.36 281 lbs. 234.75 2 lbs. 197.46 330 lbs. 249.00		
371 lbs.285.94574 lbs.256.73426 lbs.277.55625 lbs.246.56	770 lbs. 213.84 95	9 lbs. 194.72 380 lbs. 249.42	772 lbs. 194.31	

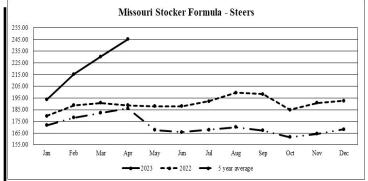
MISSOURI STEER (HEIFER) STOCKER FORMULA 05/29/2023 Monday's Missouri Stocker Formula consists of 8665 (8323) head with a weighted average weight of 535.20 (524.38) lbs. and a price value of 256.69 (227.29), 2.72 higher (1.09 higher) than last week. This a rolling seven day calculated weighted value which combines all

Feeder Steers reported by MDA/USDA Market News Service weighing from 400-649 lbs. in the Medium and Large 1 and Medium and Large 1 -2 frame and muscle classifications, including all comment cattle except Brahman X. Heifer values are in parentheses.

MISSOURI WEEKLY CATTLE AUCTION SUMMARY

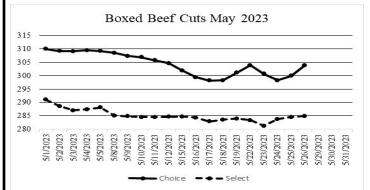
Compared to last week, feeders sold 5.00 to 10.00 higher and heifers sold steady to 5.00 higher. The supply was moderate to heavy as auction volumes continue to run above what is seasonally typical. Demand was good. Many barns will be closed this coming week in observance of the Memorial Day holiday. Many farmers made it to the hay fields this week. The sun is good for making hay but you would be hard pressed to find anyone that wouldn't prefer to be getting rain currently. The Market for cull cows took a big jump this week with several reporters noting 10.00 jumps from the previous week. Many cows bringing over 100.00 per cwt and some higher dressing cows into the mid to upper 120.00's. Some notable larger drafts this week included 137 head of 554 lb. steers at Ozarks Regional Stockyards which sold for 278.00. South Central Regional Stockyards sold a load of 600 lb. steers at 266.00. Joplin Regional Stockyards sold a load of 714 lb. steers at 237.00 another part load of 488 lbs. steers at 287.00. Some smaller lots of three and four weights did break back into the low 300.00's again. Boxed beef cutouts continued to the downward trend this week. Choice closed at 303.93, up 2.83 and select closed at 284.94, up 0.98 compared to last Friday. Negotiated feedlot sales as of Friday afternoon totaled 95K head, sales were stronger this week both in volume and price levels. Live sales were reported from 171.00-185.00 and dressed sales 285.00-286.00. The Missouri Stocker Formula consist of 8665 head with a weighted average weight of 535.20 lbs. and a price value of 256.69, 2.72 higher than last week. The steer/heifer spread is 29.40.

The Weekly Market Summary, as well as historical summaries, are available on our website <u>https://agmarketnews.mo.gov/summaries</u> Market News Hotline: 1-573-522-9244



\*Graph is updated the first Monday of each month. Axis value ranges may be updated to reflect data points.

NATIONAL BOXED BEEF CUTOUT/BOXED BEEF CUTS					
<u>DATE</u>	<u>CHOICE</u>	SELECT	TOTAL LOADS		
05/22	303.90	283.43	95		
05/23	300.74	281.28	126		
05/24	298.30	283.79	133		
05/25	299.94	284.54	104		
05/26	303.93	284.92	89		
5 Day Simple Average	301.36	283.59			



WEEKLY LIVESTOCK SLAUGHTER 05/27/23					
<u>CATTLE</u> <u>HOGS</u> <u>SHEEP</u>					
Week to Date:	625,000	2,371,000	33,000		
Last Week:	642,000	2,397,000	35,000		
Last Year:	641,000	2,346,000	34,000		

SOUTHWEST MISSOURI WEEKLY SUMMARY (Joplin and Springfield) Receipts: 13,610 Week ago: 9,642 Year ago: 8,454 Compared to last week, steers and heifers 2.00 to 5.00 higher, spots up to 10.00 higher. Slaughter cows 3.00 to 6.00 higher, spots 10.00 higher. Slaughter bulls 3.00 to 7.00 higher.	WEST CENTRAL MISSOURI WEEKLY SUMMARY (Kingsville, Windsor, Butler) Receipts: 6,589 Week ago: 8,291 Year ago: 5,797   Compared to last week, steers and heifers steady to 6.00 higher, spots up to 10.00 higher on calves. Slaughter cows 2.00 to 6.00 higher.   FEEDER STEERS: Medium and Large 1 FEEDER HEIFERS: Medium and Large 1
FEEDER STEERS: Medium and Large 1FEEDER HEIFERS: Medium and Large 1 $300-400$ lbs.275.00-295.00 256.00-285.00 400-500 lbs. $300-400$ lbs.236.00-267.50 230.00-266.00 500-600 lbs. $400-500$ lbs.240.00-272.00 500-600 lbs. $200.00-246.00$ 600-700 lbs. $198.00-224.00$ 700-800 lbs. $600-700$ lbs.218.00-256.00 600-700 lbs. $600-700$ lbs. $198.00-224.00$ 700-800 lbs. $900-1000$ lbs.197.00-210.00 191.00-198.00 $800-850$ lbs. $186.00-209.00$ 800-850 lbs.FEEDER HOLSTEIN STEERS Large 3 $400-500$ lbs.148.00-170.00 157.00-163.00 $400-500$ lbs.157.00-163.00 96.00 $96.00$ . Lean (85-90%) 76.00- 98.00 $9kg$ 969 lbs.139.50 157.00-163.00Pkg 969 lbs.139.50 137.00Pkg 969 lbs.144.00 143.50; low dressing 127.50- 143.50; low dressing 127.50- 143.50; low dressing 127.50- 143.50; low dressing 127.50- 143.50; low dressing 85.00- 111.00BRED COWS:Medium and Large 1-2 2-8 yrs 895-1450 lbs 1st to 3rd stage 1200.00-1585.00, fancy 1660.00-1800.00; >8 yrs 1178 lbs 2nd to 3rd stage 1375.00 per headBRED HEIFERS:Medium and Large 1-2 2-8 yrs 1015-1450 lbs 	$\begin{array}{c ccccccccccccccccccccccccccccccccccc$
SOUTH CENTRAL MISSOURI WEEKLY SUMMARY (West Plains, Phillipsburg) Receipts: 6,622 Week ago: 5,878 Year Ago: 7,029   Compared to last week, feeder calves 4.00 to 8.00 higher, spots 15.00 higher. Yearlings steady to 4.00 higher. Slaughter cows and bulls steady to 6.00 higher. <u>FEEDER STEERS:</u> Medium and Large 1 <u>FEEDER HEIFERS:</u> Medium and Large 1   300-400 lbs. 261.00-290.00 300-400 lbs. 239.00-260.00   400-500 lbs. 249.00-289.00 400-500 lbs. 218.00-247.50   500-600 lbs. 223.00-257.00 600-700 lbs. 218.00-243.00	60 hd 893 lbs. 202.25 800-900 lbs. 181.00-195.50   950-1000 lbs. 195.00-197.50 57 hd 916 lbs. 194.75   SLAUGHTER BULLS: Yield SLAUGHTER COWS: Breaking   Grade 1-2 1405-2300 lbs 123.00- and Boning, (70-85% lean) 93.50-   127.00; high dressing 128.00- 106.00; high dressing 104.50-   143.00; few low dressing 106.00- 129.00; low dressing 83.00-92.50. Lean (85-90%) 84.00-98.50   SLAUGHTER STEERS: Choice 2 SLAUGHTER HEIFERS: Choice   -3 176.00-181.00. Select and and Prime 2-4 179.00-185.00.   Choice 1-3 172.00. Choice 2-3 178.00-177.50.   BRED COWS: Scarce COW/CALF PAIRS: Scarce
700-750 lbs. $211.00-232.00$ $200.00-206.00$ 750-800 lbs. $174.00-188.00$ Solution 100-100-100-100-100-100-100-100-100-100	NORTH CENTRAL MISSOURI WEEKLY SUMMARY (Macon, Unionville, Green City, New Cambria) Receipts: 1,780 Week ago: 4,582 Year ago: 1,659 Compared to two weeks ago, steers and heifers steady to 5.00 higher, spots up to 10.00 higher. Slaughter cows 10.00 to 15.00 higher. *Some sale barns on a bi-weekly schedule and may not have a sale each week.FEEDER STEERS: Medium and Large 1FEEDER HEIFERS: Medium and Large 1400-500 lbs. 00-600 lbs. 00-600 lbs. 00-600 lbs. 247.00-281.00 200-600 lbs. 221.25FEEDER HEIFERS: Medium and Large 1400-500 lbs. 00-600 lbs. 

### SOUTHEAST MISSOURI WEEKLY SUMMARY

(Jackson and Farmington)

Receipts: 1,050 Week ago: 2,133 Year ago: 1,105 Compared to last week, steers and heifers uneven from 10.00 lower to 7.00 higher. Slaughter cows 2.00 higher. Slaughter bulls 1.00 to 4.00 higher.

8				
	<u>R STEERS:</u> and Large 1	<u>FEEDER HEIFERS</u> : Medium and Large 1		
300-400 lbs. 400-500 lbs. 500-600 lbs. 600-700 lbs. 700-800 lbs. 14 hd 808 lbs.	210.00-233.00 180.00-195.00	400-500 lbs. 500-600 lbs. 600-700 lbs.	201.00-247.00 200.00-239.00 186.00-217.00 170.00-197.00 175.00-190.00 160.00	
Grade 1-2 114	<u>BULLS:</u> Yield 5-2370 lbs. 87.00- dressing 110.00-	and Boning (75	-85% lean) 82.00	

ssing 130.00

BRED COWS: Medium and Large 2 2-8 yrs 1035-1375 lbs 2nd to 3rd stage 900.00-1360.00 per head

104.50. Lean (85-90% lean) 60.00-80.00

COW & CALF PAIRS: Medi-um and Large 2 2-8 yrs 1000 lbs with 150-300 lb calves 1375.00; >8 yrs 1000 lbs with 150-300 lb calves 1000.00 per pair

## EAST CENTRAL MISSOURI WEEKLY SUMMARY

(Cuba, Vienna) Week ago: 4,227 Year ago: 4,347 Receipts: 4,425 Compared to last week, steers steady to 15.00 higher. Heifers steady to 8.00 higher. Slaughter cows 3.00 to 10.00 higher.

	STEERS: nd Large 1	<u>FEEDER H</u> Medium an	
300-400 lbs. 400-500 lbs. 500-600 lbs. 600-700 lbs. 700-800 lbs.	220.00-233.50	400-500 lbs. 500-600 lbs. 600-700 lbs. 14 hd 745 lbs.	234.00-255.00 233.00-255.00 219.00-248.50 199.50-235.50 196.75
SLAUGHTER Grade 1-2 115.00-126.00; 127.50-137.00	1450-2150 lbs	SLAUGHTER COV Boning, (70-85% le high dressing 104 dressing 88.50-91.5 82.00-96.00	an) 91.50-105.50; 4.00-115.00; low
BRED COWS: Large 1-2 2-8	Medium and yrs 869-1328 lbs	COW & CALF PAI	<u>RS:</u> Scarce

1st to 3rd stage 1100.00-1400.00 per head

## NORTHWEST MISSOURI WEEKLY SUMMARY

(Tina) Receipts: 1,512 Week ago: 2,375 Compared to last week, steers traded with a lower undertone on a light test. Heifers steady to 3.00 lower, spots 3.00 higher on 500-600 lbs. Slaughter cows uneven with lean and breaker cows 6.00 to 7.00 higher, and boning cows 1.00 to 2.00 higher. Slaughter bulls 9.00 to 10.00 higher.

<u>FEEDER STEERS:</u>	<u>FEEDER HEIFERS</u> :		
Medium and Large 1	Medium and Large 1		
350-400 lbs.286.00400-500 lbs.270.00-286.00500-600 lbs.258.00-278.00600-600 lbs.227.50-249.00700-800 lbs.214.00-225.00	400-500 lbs.225.00-241.00500-600 lbs.220.00-243.00		
	SLAUGHTER COWS: Breaking and Boning, (70-85% lean) 90.00- 105.50; high dressing 98.50- 109.00. Lean (85-90%) 87.00- 94.00		
BRED COWS: Medium and	COW & CALF PAIRS: Medium		
Large 1-2 2-4 yrs 1075-1250 lbs	and Large 1-2 2-4 yrs 1100-1200		
2nd and 3rd stage 1700.00-	lbs with baby to 300 lb calves		
1950.00 per head.	2000.00-2800.00 per pair		

#### AFTERNOON NATIONAL SLAUGHTER CATTLE REVIEW

Thus far for Friday negotiated cash trading has been very limited on light demand in Kansas, Nebraska and Western Cornbelt. In the Texas Panhandle negotiated cash trading has been at a standstill. Not enough purchases in any region for a market trend. Wednesday was the last reported market in these regions. In the Southern Plains live purchases traded at 171.00. In Nebraska live and dressed purchases traded from 180.00-182.00 and from 285.00-286.00, respectively. In the Western Cornbelt live and dressed purchases traded at 182.00 and at 285.00, respectively.

Negotiated Cash Sales:						
Confirmed:	3,029	Week Ago:	19,01	4 Year	· Ago:	4,112
Week to date:	94,733	Week Ago:	63,04	9 Year	· Ago:	77,270
Live Basis		<b>Steers</b>		]	Heifers	
Over 80% Choic	ce 174.00	)-183.00, avg	175.31		174.00	
65-80% Choice	•	-			-	
35-65% Choice	•	-			-	
0-35% Choice		-			-	
Total All Grade	s 174.00	174.00-183.00, avg 175.31			174.00	
Dressed Basis						
Over 80% Choic	ce 280.00	)-285.50, avg 2	285.50, avg 284.62 287.00		287.00	
65-80% Choice	•	-		-		
35-65% Choice	•	-			-	
0-35% Choice		-			-	
Total All Grade	es 280.00	)-285.50, avg 2	284.62		287.00	
All Beef Type Steers/Heifers		<u>Avg Wt</u>	Price Range		W	td Avg
Live FOB	1650	1333.2	172.50-183.00		1	78.25
Live Del	277	1479.8	172.50-183.00		1	78.25
Dressed Del	920	885.3	280.00-287.00 285.51		85.51	
Dressed FOB	160	899.0	2	87.00	2	87.00

WEEKLY COMMODITY FUTURES TRENDS Compared to last week, Soybeans 0.87 to 1.63 higher, Wheat 3.98 to 8.35 lower, Feeder Cattle 0.22 to 1.18 lower.

	Daily Futures Closes					
	Mon.	Tues.	Wed.	Thu.	Fri.	
Cattle Jun Aug Oct Dec Feb	165.05 163.60 168.15 172.12 176.22	164.27 162.57 167.17 171.50 175.90	166.10 164.12 168.37 172.35 176.50	167.30 164.77 169.02 172.85 176.87	167.35 165.17 169.60 173.22 177.25	
Lean Hogs Jun Jul Aug Oct Dec	81.82 82.15 80.30 72.80 70.35	80.67 80.97 80.42 72.92 70.22	79.80 80.82 80.40 73.40 70.85	77.65 77.25 76.95 71.20 69.47	76.07 74.77 74.05 69.10 67.67	
Fdr Cat May Aug Sep Oct Nov	206.57 234.90 237.85 239.52 239.77	207.80 233.47 236.75 238.67 239.00	208.97 234.52 237.62 239.57 240.05	208.97 234.70 238.07 240.05 240.27	233.92 237.10 239.02 239.15	
Milk May Jun Jul	16.21 16.32 16.76	16.21 16.55 16.94	16.20 16.37 16.82	16.17 16.11 16.64	16.16 15.88 16.58	

#### WEEKLY COMMODITY GRAIN FUTURES TRENDS

Compared to last week, Soybeans 0.12 to 0.30 higher, Wheat 0.09 to 0.12 higher, Corn 0.33 to 0.50 higher, KC Wheat uneven with Jul and Sep 0.01 to 0.05 lower, others 0.02 to 0.07 higher, Soybean Meal 1.50 to 6.90 lower.

	Daily Grain Futures Closes				
	Mon.	Tues.	Wed.	Thu.	Fri.
Soybeans Jul Aug Sep Nov Jan	1341 1/4 1275 1/2 1209 3/4 1197 1206 1/2	1322 1/2 1258 3/4 1198 1/4 1187 3/4 1197 1/2	1324 1/2 1258 3/4 1195 1/2 1185 1194 3/4	1324 1249 3/4 1183 3/4 1172 1/4 1182 1/2	1337 1/4 1261 1198 1/2 1189 1/2 1199
Wheat Jul Sep Dec Mar May	606 1/4 618 3/4 636 1/2 651 1/4 658 3/4	622 1/4 634 1/2 651 1/2 665 671 3/4	606 1/4 619 637 1/4 651 657 1/2	604 1/4 617 1/4 636 650 3/4 657 1/2	616 629 1/2 647 1/2 661 1/4 668 1/2
Corn Jul Sep Dec Mar May	571 504 3/4 509 518 1/2 524 1/4	577 1/2 512 516 3/4 526 1/4 532	587 1/4 515 1/4 520 529 1/2 535	590 3/4 510 1/2 516 525 1/2 531 1/4	604 529 534 1/2 543 1/4 548
KC Wheat Jul Sep Dec Mar May	825 3/4 817 3/4 810 1/4 799 3/4 788 1/4	841 1/2 833 3/4 827 817 1/4 805	812 1/4 807 3/4 803 1/2 797 786 1/2	818 811 3/4 806 1/2 798 1/2 786 1/4	819 1/4 814 1/4 809 1/2 802 1/4 791 1/2
SB Meal Jul Aug Sep Oct Dec	412.20 405.50 394.90 384.10 381.20	406.40 401.50 392.30 382.50 379.80	402.20 398.70 390.40 381.30 378.90	397.20 393.00 384.30 375.20 372.80	402.20 397.90 388.40 378.40 375.90

Daily Grain Futures Closes

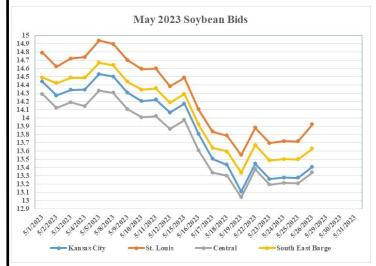
#### **MISSOURI GRAIN WEEKLY TRENDS**

Compared to last week, Soybeans 0.13 to 0.37 higher, Wheat 0.11 higher, Corn 0.49 to 0.69 higher, Sorghum 0.49 to 0.50 higher.

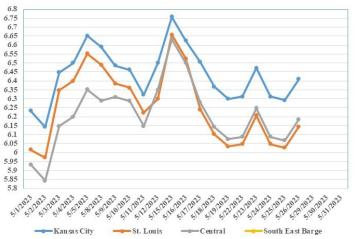
Area	#1 Soybeans	#2 Soft Wheat	#2 Corn	#2 Grain Sorghum
<u>Kansas City</u> Friday** Monday Tuesday Wednesday Thursday Friday	12.97-13.17 13.31-13.51 13.13-13.33 13.15-13.35 13.14-13.34 13.27-13.47	6.30 6.31 6.47 6.31 6.29 6.41	6.00-6.25 6.16-6.41 6.23-6.48 6.32-6.57 6.36-6.27 6.49-6.74	6.05 6.21 6.28 6.37 6.41 6.54
<u>St. Louis</u> Friday** Monday Tuesday Wednesday Thursday Friday	13.55 13.88 13.70 13.72-13.73 13.71-13.72 13.92	6.02-6.05 6.03-6.06 6.19-6.22 6.03-6.06 6.01-6.04 6.13-6.16	5.95-6.00 6.14-6.16 6.23 6.42-6.44 6.49 6.64	6.60 6.76 6.83 6.92 6.96 7.09
<u>Central</u> Friday** Monday Tuesday Wednesday Thursday Friday	13.02-13.07 13.36-13.41 13.18-13.23 13.20-13.25 13.14-13.24 13.27-13.37	$\begin{array}{c} 6.05\text{-}6.10\\ 6.06\text{-}6.11\\ 6.22\text{-}6.27\\ 6.06\text{-}6.11\\ 6.04\text{-}6.09\\ 6.16\text{-}6.21 \end{array}$	$\begin{array}{c} 6.00\text{-}6.05\\ 6.16\text{-}6.21\\ 6.18\text{-}6.28\\ 6.27\text{-}6.37\\ 6.31\text{-}6.41\\ 6.44\text{-}6.54\end{array}$	
<u>S.E. MO</u> Friday** Monday Tuesday Wednesday Thursday Friday	13.27-13.42 13.61-13.76 13.43-13.58 13.45-13.60 13.44-13.59 13.57-13.72		$\begin{array}{c} 5.85\text{-}5.90\\ 6.01\text{-}6.06\\ 6.08\text{-}6.13\\ 6.17\text{-}6.22\\ 6.21\text{-}6.27\\ 6.34\text{-}6.39\end{array}$	

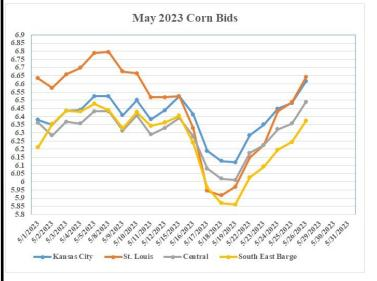
(PRICES PER BUSHEL) \*NEW CROP \*\*PREVIOUS WEEK'S PRICES \*Bids calculated using Kansas City, St. Louis, and St. Joseph bids

#### **MONTHLY GRAIN CROP**









\*Axis value ranges may be updated to reflect data points.

WHOLESALE FEEDSTUFFS PRICES (DOLLARS PER TON-BULK BASIS)						
Area	AreaSovbean Hulls PelletsSovbean Meal 46.5-48%Corn 					
Kansas City St. Louis	190.00 n/a	398.20 n/a	235.00 240.00	160.00 155.00		

**Total Red Meat Production Down in April** April 2022 contained 21 weekdays (including 0 holidays) and 5 Saturdays

April 2023 contained 20 weekdays (including 0 holidays) and 5 Saturdays.

Commercial red meat production for the United States totaled 4.20 billion pounds in April, down 8 percent from the 4.54 billion pounds produced in April 2022.

**Beef production**, at 2.07 billion pounds, was 11 percent below the previous year. Cattle slaughter totaled 2.54 million head, down 10 percent from April 2022. The average live weight was down 19 pounds from the previous year, at 1,354 pounds.

**Veal production** totaled 3.6 million pounds, 21 percent below April a year ago. Calf slaughter totaled 21,900 head, down 22 percent from April 2022. The average live weight was up 3 pounds from last year, at 280 pounds.

**Pork production** totaled 2.12 billion pounds, down 4 per cent from the previous year. Hog slaughter totaled 9.77 million head, down 3 per-cent from April 2022. The average live weight was down 2 pounds from **GOATS**: Feeder kids Selection 1 30-50 lbs 277.50-340.00. Selection 2010 CONTROL Selection 2 200 Selection 2 the previous year, at 291 pounds.

Lamb and mutton production, at 11.0 million pounds, was down 11 percent from April 2022. Sheep slaughter totaled 185,900 head, 6 percent below last year. The average live weight was 117 pounds, down 6 pounds from April a year ago.

January to April 2023 commercial red meat production was 18.1 billion pounds, down 2 percent from 2022. Accumulated beef production was down 5 percent from last year, veal was down 13 percent, pork was up 1 percent from last year, and lamb and mutton production was up slightly.

MISSOURI CROP PROGRESS AND CONDITION								
		Week Ending						
	05/21/23	05/14/23	05/21/22	Average				
Corn Emerged	88	78	53	65				
Soybeans Planted	74	622	35	37				
Soybeans Emerged	54	36	15	19				
Cotton Planted	81	69	80	63				
Rice Planted	97	92	77	81				
Rice Emerged	85	77	39	60				
Winter Wheat Headed	91	77	84	83				
Alfalfa hay 1st cutting	22	5	24	19				
Other hay cut	11	2	24	19				

#### MISSOURI WEEKLY HAY SUMMARY 05/25/23

Many producers pull into the hay fields over the last week. Some because it is just that time others in an effort to prevent army worms from eating what grass is there. Thus far no one is bragging about yields and those type of reports aren't expected due to late cold spells then lack of moisture which has resulted in not a lot of growth and early maturity for fescue and orchard grass which makes up a lot of the hay fields around the state. Farmers desperately needing to rebuild supplies following last year's disappointing harvest. Thus far new crop prices seem to be mostly steady with how last even though some input prices have fallen along with fuel cost the lack of supplies are holding prices steady. The supply of hay is light and demand is light to moderate.

Alfalfa - Supreme 250.00-300.00, small square 10.00-15.00 per bale

Alfalfa - Premium 180.00-250.00

Alfalfa - Good 150.00-180.00, small square 5.00-9.00 per bale

Alfalfa - Fair 125.00-150.00

Alfalfa/grass mix - Good/Premium small square 5.00-9.00 per bale

Mixed grass - Good/Premium 125.00-175.00

Mixed grass - Fair/Good 100.00-150.00, small square 5.00-8.00 per bale Mixed grass - Fair 50.00-100.00 per large round bale

Wheat straw - 4.00-7.00 per small square bale

Please Note: The above volumes (tonnage, acres, and bales) listed on this USDA LPGMN report are for confirmed trades only, it does not include estimated volume (tonnage) for bids or offers to the trade. The current hay directory can be found at: <u>Hay Directory</u>. List your hay for sale at: <u>Hay Listing Online Form</u>. Explanation of Hay Quality Guidelines: <u>Hay Quality Designation Guidelines</u>. Glossary of Terms: <u>Livestock, Poultry</u>, and Grain Hay Terms

#### MISSOURI WEEKLY SHEEP/GOAT AUCTION SUMMARY

Receipts: 2,620 Week Ago: 1,587 Last Year: 2,537

SHEEP: Feeder lambs Medium and Large 1-2 40-50 lbs 155.00-167.00. Small and Medium 1-2 hair 25-50 lbs 150.00-235.00. Slaughter lambs Choice and Prime 1-3 w/s pk g48 lbs 155.00; 13 hd 52 lbs 190.00; pkg 62 lbs 152.00; pkg 73 lbs 170.00; pkg 80 lbs 140.00. Choice and Prime 1-3 hair 50-80 lbs 162.00-225.00; 80-90 lbs 145.00-155.00; 95-130 lbs 170.00-189.00. Choice 1-3 hair 50-80 lbs 142.00-190.00. Slaughter ewes Utility and Good 1-3 220-250 lbs 65.00-75.00. Good 2-3 hair 80-125 lbs 100.00-115.00. Utility and Good 1-3 80-170 lbs 70.00-85.00. Utility and Good 1-3 hair 95-130 lbs 90.00-110.00. Cull and Utility 1-2 hair 40.00-77.50. Slaughter bucks 1-2 pkg 243 lbs 88.00. Bucks 1-2 hair 190-195 lbs 85.00-107.50. Replacement ewes Small and Medium 1-2 hair 2-4 yrs 13 hd 95 lbs exp 152.00. Small and Medium 1-2 <1 yrs 35-75 lbs open 115.00-135.00/hd; pkg 80 lbs 190.00/hd; 2-4 yrs 110-120 lbs exp 150.00-200.00/hd; 4-6 yrs 130-138 lbs exp 120.00-160.00/hd. Families Small and Medium 1-2 2-4 yrs 125 lbs exp with <20 lb lambs 240.00-360.00/fam; 4-6 yrs 105-110 lbs exp with <20 lb lambs 180.00-240.00/fam. Small and Medium 1-2 4-

25-40 lbs 235.00-267.00; 40-50 lbs 210.00-282.00. Selection 3 20-30 lbs 152.50-162.50; 30-50 lbs 117.00-157.50. Slaughter kids Selection 1 50-65 lbs 310.00-340.00. Selection 2 50-80 lbs 200.00-290.00. Selection 3 pkg 51 lbs 187.00. Slaughter nannies/does Selection 1-2 selection 3 pkg 51 105 187.00. Staughter nannies/does Selection 1-2 pkg 68 lbs 120.00; 70-80 lbs 90.00-105.00; pkg 95 lbs 125.00; 100-135 lbs 90.00-152.00. Selection 1-2 pkg 69 lbs 115.00/hd; pkg 90 lbs 100.00/hd. Slaughter bucks/billies Selection 1-2 pkg 76 lbs 130.00; pkg 92 lbs 175.00. Wethers Selection 1-2 pkg 85 lbs 200.00; pkg 92 lbs 235.00. Wether kids Selection 2 pkg 69 lbs 250.00. Replacement nannies/does Selection 1-2 12 yrs 102 lbs exp 180.00. Selection 1-2 2 -4 yrs 80-100 lbs exp 160.00-180.00/hd; 105-110 lbs 150.00-160.00/ hd Families Selection 1-2 2-4 yrs pkg 78 lbs with  $\leq 20$  lb kids 305.00/ hd. Families Selection 1-2 2-4 yrs pkg 78 lbs with <20 lb kids 305.00/ fam

	MISSOURI	DROUGHT	MONITOR
--	----------	---------	---------

MISSOURI DROUGHT MONITOR								
Date	None	<u>D0</u>	<u>D1</u>	<u>D2</u>	<u>D3</u>	<u>D4</u>		
05/23/23	39.02	23.35	24.74	12.17	0.72	0		
05/16/23	39.64	28.04	20.43	11.17	0.72	0		
05/24/22	100.00	0	0	0	0	0		
Reflects percentage of Missouri impacted by drought D0 Abnormally Dry: D1 Moder-								

Moderate Drought; D2 Severe Drought; D3 Extreme Drought; D4 Exceptional Drought

ATIONAL DIRECT DELIVERED FEEDER PIG REPORT

**05/26/23** Receipts: 81,143 Week ago: 122,200 Year Ago: 82,870 Early weaned pigs steady and feeder pigs 2.00 per head higher. Early weaned pigs 10-12 lbs. basis: Cash 43,902 head 2.00-17.00,

Formula 27,483 head 11.92-50.27, weighted average 31.28 Feeder pigs 40 pounds basis: Cash 9,758 head 40.00-49.00, weighted average 44.18

## NATIONAL DAILY DIRECT PRIOR DAY HOG REPORTS FOR 05/26/23

BARROWS AND GILTS (Carcass Basis): 6,981 head Base Carcass Price 73.00-86.00, weighted average 79.11

SOWS (Live Basis) : 7,607 head 300-500 lbs. 8.00-35.00 Over 500 lbs. 10.00-36.00

## MISSOURI WEEKLY DIRECT SLAUGHTER CATTLE REPORT 05/26/23

Weekly Receipts: 280 Week ago: 200 Year ago: 320 Trade as of Friday morning: trade is light with flat dressed sales 4.00 to 5.00 higher and grid dressed sales 4.00 higher.

LIVE STEERS & HEIFERS: No sales reported

DRESSED STEERS & HEIFERS: 5 loads Wed 285.00 flat

GRADE AND WEIGHT (Grid): 2 loads Thu 290.00

Click here for the current National Crop Progress Click here for the current Missouri Crop Progress